Trilemma-Dilemma: Constraint or Choice? Some Empirical Evidence from a Structurally Identified Heterogeneous Panel VAR*

Peter J. Montiel and Peter Pedroni

Williams College

Abstract: We use a heterogeneous panel structural VAR approach to study the role of international financial integration in determining the effectiveness of monetary policy under different exchange rate regimes. In particular, we use the extent to which a country's monetary policy is able to create temporary deviations from uncovered interest parity as a policy-relevant measure of the degree to which the country is effectively integrated with international financial markets, and then correlate this measure to our estimates of the ability of monetary policy to induce temporary movements in commercial bank lending rates. We find that regardless of whether a country pursues fixed or floating exchange rates, the impact of monetary policy shocks on bank lending rates is diminished as the country becomes financially more integrated with the world economy. This is a direct implication of Mundell's trilemma for countries with fixed exchange rates, but not for floaters. For floaters, we find that the weaker effects on domestic interest rates under high integration are accompanied with stronger effects on the exchange rate. This also holds true for monetary shocks originating in "core" countries. These results provide a possible reconciliation between Rey's "dilemma" and Mundell's famous trilemma: because higher financial integration increases exchange rate volatility in response to foreign monetary shocks, countries in the periphery that seek to avoid such volatility are more likely to pursue monetary policies that shadow those of the core as they become more financially integrated with the core.

JEL Classification Numbers: E52, E58, F36.

Keywords: Trilemma, exchange rates, financial integration, monetary policy, heterogeneous panel structural VAR.

Acknowledgements: We thank Andy Berg for helpful comments and are grateful to the DFID Research Project LICs for financial support. An earlier draft version of this paper was circulated with the title "Exchange Rates, Financial Integration and Monetary Transmission: A Structurally Identified Heterogeneous Panel VAR Approach."

Mundell's famous trilemma suggests that a country's ability to conduct an independent monetary policy depends on its exchange rate regime and the extent of its integration with international financial markets: in countries with fixed exchange rates, a high degree of financial integration forces domestic interest rates to track international rates, thereby rendering domestic monetary policy ineffective. By contrast, regardless of their degree of international financial integration, countries with floating rates are free to use monetary policy to set domestic interest rates independently of those prevailing in international financial markets. Thus, under high financial integration floating exchange rate permit the retention of monetary autonomy, while fixed rates do not.

Recently, a new literature has called into question the key role of the exchange rate regime emphasized by the trilemma. In several influential contributions, Rey (2015a, 2015b) has provided evidence of the existence of strong international financial cycles, in which financial conditions in "core" economies are strongly transmitted to economies on the periphery regardless of the exchange rate regimes prevailing in the latter. Based on this finding, she argues that the trilemma is better characterized as a dilemma: the choice that countries face is between financial integration and the ability to conduct an independent monetary policy. In sharp contrast to the trilemma, the exchange rate regime does not matter: a floating exchange rate does not allow countries characterized by a high degree of international financial integration to conduct an independent monetary policy.

This perspective has not gone unchallenged. Several researchers have found that the degree of monetary autonomy effectively exercised by countries on the periphery has indeed been greater for countries operating floating exchange rate regimes, even under conditions of high financial integration.¹ Yet this line of research has also tended to confirm empirically that the impact of policy interest rates in core economies on policy rates in the periphery has indeed intensified in recent years, and that increased financial integration has played an important role in this development, findings that are consistent with Rey's "dilemma."

The existing research focuses narrowly on the question of whether the exchange rate regime and the country's degree of financial integration matter for the degree of monetary autonomy enjoyed by a country's central bank. Quite naturally, these studies measure the latter by the extent to which periphery countries are observed to set domestic policy rates independently of those set in core countries. They do not, however, address several issues that we argue can potentially help both to interpret their findings as well as to further develop our understanding of the implications of financial integration for policy effectiveness under floating exchange rates, which is the main issue raised by the dilemma. For example, even if floating-rate countries enjoy more monetary autonomy than fixed-rate ones, it remains an open question as to why increased financial integration in periphery countries with floating rates should be associated with closer shadowing of the policy rates implemented in the core.

One possible explanation for this observation is that under increased financial integration floating rate countries find it more advantageous to pursue a less autonomous

¹ See, for example, Klein and Shambaugh (2015) as well as Aizenman, Chinn and Ito (2016). Using an alternative measure of financial integration, Bekaert and Mehl (2017) also found support for the proposition that a positive association has continued to exist between exchange rate flexibility and monetary autonomy even as financial integration has increased

monetary policy despite the capacity to do so. In line with this reasoning, in this paper we first provide a new and more refined test of the trilemma that is able to address this distinction by focusing specifically on the *capacity* of floating-rate periphery countries to exercise monetary autonomy under high financial integration, as the trilemma proposition suggests, rather than on whether they actually *choose* to do so, as is implicitly done in the existing literature. Toward this end, our measure of the capacity to pursue monetary autonomy is based on the ability of domestic monetary policy shocks to influence a domestic interest rate that plays a key role in transmission of such shocks to aggregate demand: the commercial bank lending rate.²

Furthermore in order to explore the role that financial integration plays in this context, we pair this capacity measure with a somewhat novel *de facto* measure of financial integration that is particularly pertinent to monetary policy. Specifically, our indicator is a *de facto* one based on the ability of domestic monetary policy to create at least temporary changes in exchange rate-adjusted interest rate differentials on short-term Treasury securities between the domestic economy and a foreign benchmark. The intuition for this choice is that under imperfect financial integration, exchange rate-adjusted interest rate differentials on shorts shocks, and the strength of the effects of monetary policy shocks on such differentials as

² We focus on commercial bank lending rates as our indicator of market interest rates in order to expand and diversify our country sample, because commercial bank lending rates are a key channel for monetary transmission both for countries that set a policy rate and for those that target a monetary aggregate, which remains a common practice in many low-income countries of the periphery.

estimated via impulse response functions therefore serves as an especially monetary policy-relevant indicator of a country's international financial integration.³

In this context, using a heterogeneous panel SVAR approach for a broad time series panel that includes countries with both fixed and floating exchange rates, we show that increased integration in general weakens the effects of domestic monetary policy shocks on the commercial lending rate. Because our panel includes countries operating both fixed and floating exchange rates, we then examine more specifically the "trilemma" prediction that this result should hold for countries with fixed, but not necessarily for those with floating, exchange rates. Consistent with the "dilemma," we find that it holds for *both* types of exchange rate regimes.

At first glance this would appear to favor the dilemma interpretation at the expense of the trilemma. Our further contribution however is to offer an interpretation of this result that reconciles the dilemma with the trilemma, and to provide evidence in support of an important component of that interpretation. Specifically, we hypothesize that as financial integration increases, asymmetric monetary policy shocks between the core and the periphery result in dampened interest rate movements coupled with magnified exchange rate movements in the periphery. Aversion to such exchange rate volatility causes periphery countries with floating exchange rates to avoid asymmetry in monetary policies – i.e., to track monetary policies in the core more closely than their exchange rate regime would require them to do. In other words, restricted monetary

³ The use of structural VARs to study the effect of monetary policy on excess returns is well established in the more conventional time series context, including among others Eichenbaum and Evans (1995), Cushman and Zha (1997) for the case of Canada, Brischetto and Voss (1999) for the case of Australia, and Kim and Roubini (2000) for the case of each of the G-6 countries.

autonomy under floating rates is not *mandated* by high financial integration, but is rather a choice that becomes more attractive as financial integration increases only under certain conditions: in particular, when exchange rate volatility is perceived as especially harmful. The effect of increased financial integration on the association of interest rates in periphery countries –even those with floating rates – with those in core countries thus arises from two sources: the tendency for asymmetric monetary policy shocks to have differentially larger effects on exchange rates rather than on interest rates in floatingrate periphery countries as integration increases, and the reluctance of periphery countries to pursue asymmetry in monetary policy as integration increases precisely in order to avoid those magnified exchange rate movements. We provide evidence in support of the proposition that increased financial integration indeed increases the magnitude of exchange rate movements relative to that of interest rate movements caused by asymmetric core-periphery monetary policy shocks. Surprisingly, this is an issue that has not been addressed in the "dilemma versus trilemma" literature.

The structure of the remainder of the paper is as follows: in the next section, we describe our empirical approach, based on a heterogeneous panel structural VAR methodology. In section 2, we investigate the association between international financial integration and the heterogeneous dynamic impacts of monetary policy shocks on commercial bank lending rates across the countries in our panel. Section 3 contains the test of the trilemma, examining whether these impacts differ across countries with fixed and floating regimes. In section 4 we examine the effects of increased financial integration on the relative responses of the exchange rate and the domestic bank lending rate in periphery countries with floating exchange rates to

asymmetric monetary policy shocks. We conclude with a discussion of some policy implications for economies operating floating exchange rates while experiencing increased international financial integration.

1. Methodology

Our empirical approach is based on a generalization of the methodology adopted by Mishra, Montiel, Pedroni, and Spilimbergo (2014, hereafter MMPS). Like MMPS, we employ the panel structural VAR method developed in Pedroni (2013). In particular, the methodology addresses the dual challenge of cross-sectional dependencies and dynamic heterogeneities in multi-country panels. These challenges are important, because without controlling for dynamic heterogeneity, estimation even of the average dynamic responses to monetary policy shocks among the countries in the panel becomes inconsistent, and without controlling for crosssectional dependence, inference about such responses becomes inconsistent. The methodology addresses these challenges by exploiting the orthogonality conditions typically associated with structural identification in time series contexts to decompose structural shocks into common and idiosyncratic components, and obtains efficient estimates of the country-specific loadings of the common components. This enables us to obtain consistent estimates of the quantiles of the heterogeneous country-specific impulse responses and variance decompositions for both idiosyncratic and common structural shocks in a manner that is robust to the potential combination of cross sectional dependency and dynamic heterogeneity in our data.⁴

By using this approach, we can estimate both the responses of individual country variables to common international shocks that capture global events such as changes in global financial cycles driven by monetary policies in core countries, as well as the responses of individual countries to their own independent monetary policies while controlling for the common global shocks. The structural identification is flexible, and is similar in spirit to the forms of short run and long run identifying restrictions that have been used traditionally in the money and macro literature for single-country analysis.

Because we wish to track the effects of monetary policy shocks on exchange rate-adjusted interest rate differentials on short-term government obligations (referred to hereafter as "bonds" for short) and commercial bank lending rates, we work with a three-variable VAR consisting of the exchange rate-adjusted bond rate differential, the commercial bank lending rate, and a nominal variable (we use both the monetary base and the exchange rate in the latter role). To be specific, consider a three dimensional, demeaned structural vector moving average of the form $\Delta z_t = A(L)\varepsilon_t$, where A(L)is a matrix polynomial in the lag operator L, ε_t is a three-dimensional vector of mean-zero structural shocks, with $E(\varepsilon_t \varepsilon'_t) = I_{M \times M}$. We define the elements of z_t as follows: $z_{l,t}$ is a measure of exchange rate-adjusted bond rate differentials, computed as follows: let *i* and *i*^{*} be equal-maturity domestic and foreign nominal Treasury bill rates

⁴ See Pedroni (2013) for further details.

respectively, and let Δs_t^e be the expected rate of depreciation of the local currency. Under rational expectations, $\Delta s_t^e = \Delta s_t + \eta_t$, where η_t is an i.i.d. white noise process. We define $z_{1,t} = i_t - i^*_t - \Delta s_t$ as the *ex post* exchange rate-adjusted bond rate differential. In our case, $z_{2,t}$ consists of the commercial bank lending rate. For our purposes, $z_{3,t}$ can be any nominal variable that tracks the intermediate target of the central bank during the sample period. Using the monetary base in the role of $z_{3,t}$ as we will do below, allows us to track the magnitudes of central bank monetary policy actions that operate through changes in the base (whether such actions involve changes in policy interest rates or in monetary aggregates). For this reason, $z_{3,t}$ can also be used to scale the magnitudes of the other impulse responses.

The structural shocks ε_t are identified through the recursive steady state restriction $A(1)_{(j,k)} = 0 \ \forall j < k, j = 1,..., M, k = 1,..., M, M = 3$, justified on the basis of economic arguments. Indeed, the nature of the z_t variables in conjunction with the recursive steady state restrictions on A(1) provide a natural economic interpretation for the structural shocks ε_t .

Specifically, note that $\varepsilon_{3,t}$ is a shock that may affect the exchange rateadjusted bond rate differential and the commercial bank lending rate temporarily, but has no long-run effect on either variable, while potentially having a long-run impact on the nominal variable in the position of $z_{3,t}$. It is therefore best understood as a purely nominal shock, and we will therefore interpret it as the monetary policy shock.⁵.

⁵ Notice that what we are capturing in $\varepsilon_{3,t}$ are shocks to the economy that allow the nominal money base to change in the long run, but do not cause the nominal interest rate to change in the long run. Consequently, unless the economy is superneutral, changes in the central bank's inflation target would

Note that under uncovered interest parity, $z_{I,r}$ would be a zero-mean white noise process. As is well known, uncovered interest parity may fail to hold for a variety of reasons under both fixed and floating exchange rates (e.g., peso problems under fixed rates, or failure of rational expectations under either regime). An important such reason under either regime, however, is the presence of imperfect financial integration, which we interpret here as imperfect substitutability between domestic and foreign bonds. Under imperfect integration domestic nominal shocks in the form of $\varepsilon_{3,t}$ would be able to move the domestic interest rate independently of the exchange rate-adjusted foreign rate – i.e., it would be able to create expectationsadjusted bond rate differentials – by some magnitude and over some time horizon, but a purely neutral nominal shock would not be able to do so permanently. Thus, as mentioned above, our measure of financial integration is based on the magnitude and duration of fluctuations in $z_{1,t}$ triggered by $\varepsilon_{3,t}$.

In turn, $\varepsilon_{2,t}$ controls for shocks that can potentially create permanent changes *both* in the nominal variable $z_{3,t}$ and the commercial bank lending rate $z_{2,t}$, but not in exchange rate-adjusted bond rate differentials on marketable securities. In standard openeconomy models a large variety of real economic shocks may fail to have long run effects on exchange rate-adjusted bond rate differentials.⁶ Yet such shocks may have permanent effects on the nominal commercial bank lending rate, either by changing domestic nominal interest rates on the marketable securities that are used in our

be reflected in $\varepsilon_{2,t}$, rather than in $\varepsilon_{3,t}$. Thus, our identification scheme controls for changes to a central bank's inflation target via $\varepsilon_{2,t}$ so that $\varepsilon_{3,t}$. captures monetary policy events that move the money base, but do not move either the inflation rate nor the real interest rate in the long run. By contrast, if we were interested in capturing both changes to an inflation target *and* our current monetary policy events together in $\varepsilon_{3,t}$, this could be accomplished by using the real interest rate in the $z_{2,t}$ position.

⁶ For example, a large class of open-economy DSGE models imposes continuous UIP while incorporating a wide range of both real and nominal shocks. See, for example, Smets and Wouters (2007).

measure of exchange rate-adjusted bond rate differentials or by altering the relationship between bank lending rates and rates on such securities. Our three-dimensional system thus orthogonalizes from our estimate of monetary policy shocks a potentially large set of shocks that may have various long-run real effects on the economy, including on the commercial bank lending rate, while leaving exchange rate-adjusted bond rate differentials unaffected in the long run. For reasons to be explained below we refer to these as "real" shocks.

Finally, $\varepsilon_{I,t}$ becomes a control for any shocks that are capable of creating permanent exchange rate-adjusted interest rate differentials on marketable securities – i.e., to cause long-lasting deviations from UIP. Shocks in the form of $\varepsilon_{I,t}$ have unrestricted long-run effects on all three variables in the system. For convenience, we refer to these shocks as "risk premium" shocks.

For each of these categories we will want to identify shocks that are idiosyncratic to the individual country, as well as those that represent common global shocks (i.e., global monetary policy shocks, global risk premia shocks, and all other global shocks). We wish to estimate the dynamic responses of country-specific bond rate differentials, country-specific lending rates, and the country-specific nominal variable included in the VAR to these three categories of country-specific and global shocks. This will allow us to examine the relationship between the extent to which domestic monetary policy is able to induce changes in exchange rate-adjusted bond rate differentials and the response of the country-specific lending rate to both domestic and foreign monetary policy shocks. Our approach allows us to quantify the role that a central bank's ability to create temporary exchange rate-adjusted bond rate differentials plays in the effectiveness of monetary policy shocks in influencing the commercial bank lending rate. To see how, consider first the response of the ultimate target variable $z_{2,t}$ to the central bank policy shock $\varepsilon_{3,t}$. This response is characterized at different time horizons by the partial sums of the estimated impulse response coefficients, namely $\Sigma^{r_{2}}{}_{s=0} A(2,3)_{s}$ for , $r_{2} = 0, ..., Q$, To measure the effectiveness of a particular central bank action, we need to scale this response by the size of the movement in the intermediate target variable $z_{3,t}$ that is due to the policy shock $\varepsilon_{3,t}$. The size of this movement at different time horizons $r_{3} = 0, ..., Q$ is given by the corresponding partial sums $\Sigma^{r_{3}}=0A(3,3)_{s}$. Thus, the scaled response is measured by $\Sigma^{r_{2}}=0 A(2,3)_{s}/\Sigma^{r_{3}}=0 A(3,3)_{s}$. Accordingly, in our graphical representations we fix r_{3} at either the impact response $r_{3} = 0$, or the steady state response $r_{3} = Q$, and then then vary r_{2} over the response horizons , $r_{2} = 0, ..., Q$,

Similarly, the measure of the central bank's ability to create exchange rateadjusted bond rate differentials in response to its policy shock at different time horizons $r_1 = 0$...,Q is given by the partial sums $\sum^{r_1} = 0 A(1,3)_s$, and the correspondingly scaled response becomes $\sum^{r_1} = 0A(1,3)_s/\sum^{r_3} = 0A(3,3)_s$. When we collect the distribution of these responses over the sample of i = 1, ..., N countries, we can formalize the relationship between the central bank's ability to create exchange rateadjusted bond rate differentials and our measure of the effectiveness of central bank policy on the ultimate target variable via the fitted values of the following regression specification:

$$\Sigma^{r_2}{}_{s=0}A(2,3)_s/\Sigma^{r_3}{}_{s=0}A(3,3)_s = \alpha + \beta(\Sigma^{r_1}{}_{s=0}A(1,3)_s/\Sigma^{r_3}{}_{s=0}A(3,3)_s)_{i=+u_i}.$$

2. Data Implementation and Initial Results

To implement this approach we use an unbalanced panel of quarterly data drawn from the IMF's *International Financial Statistics*. The monetary base is taken from line 14, which we deseasonalized, and the commercial bank lending rate from line 60. To compute the exchange rate-adjusted bond rate differentials we used IFS data on government bond yields and IFS data on bilateral U.S. end of period nominal exchange rates. Specifically, the quarterly exchange rate-adjusted bond rate differential was calculated as the spread between the domestic government bond yield and the U.S. government bond yield for the given quarter minus the annualized rate of nominal exchange rate depreciation over the corresponding quarter, as reflected by the exchange rate at the end of the quarter minus the exchange rate at the end of the previous quarter.

Our sample period and set of sample countries were determined by data availability. Inclusion of country-quarter observations in our sample was determined by several filters. First, for some countries, some of the data that we require were available only at annual frequencies, so quarterly observations were repetitions of the annual averages. In addition, some countries fixed their lending rates for extended periods. In both of these cases there was no quarterly variation in the data, so we excluded periods from our sample for which the quarterly data were unchanged for four or more consecutive quarters. Second, to ensure that we have sufficient data to

12

search over possible ranges of lag truncation for each country in the estimation of the country-specific reduced-form VARs while retaining sufficient degrees of freedom, we imposed a minimum number of continuous quarterly observations on all variables in order to include a country in our sample. We set this cutoff value at five years, so any country that did not have at least five years of continuous quarterly data for each of the variables listed above was excluded from the sample. Similarly, we require a meaningful cross-sectional dimension for each period in the sample in order to ensure that the common structural shocks are estimated reasonably well. We set the cutoff value for the availability of cross-section data at 15, so that if we did not have data available for at least 15 countries for any given period, we dropped that period from the sample. Our final panel consisted of data for 33 countries over a sample period from 2001Q3 to 2012Q2.⁷

We report our initial general results in Figures 1 and 2. Figure 1 depicts the country impulse response quantiles, while Figure 2 depicts the corresponding country variance decomposition quantiles. In particular, the central black line depicts the median impulse responses and median variance decompositions among the sample of countries. The upper green line represents the 75th percentile response, and the lower blue line represents the 25th percentile response. The spread between these quantiles thereby reflects the heterogeneous pattern of responses among the countries to the various structural shocks.

⁷ The countries in our sample consisted of Bulgaria, Canada, Cyprus, the Czech Republic, Denmark, Estonia, Finland, France, Germany, Hungary, Iceland, Italy, Jamaica, Japan, Korea, Latvia, Lithuania, Malaysia, Malta, Nepal, Netherlands, Norway, Portugal, Poland, Samoa, the Slovak Republic, South Africa, Spain, Sweden, Switzerland, Thailand, the United Kingdom, and Venezuela.

A remarkable feature to note is the substantial exchange rate-adjusted bond rate differentials that arise in response to many of the shocks, as seen in the top two rows of figure 1. Another interesting feature is the notable response of both the countryspecific lending rates and the country-specific monetary base to common shocks to the risk premium. We interpret this as consistent with the response of individual country interest rates to variations in the global financial risk cycle, and the endogenous response of individual country central bank policy reaction functions to the same shock. We also interpret these findings as consistent with the "dilemma" results highlighted in Rey (2015a, 2015b), which emphasizes the importance of global financial cycles in driving the monetary stance of peripheral economies.

Can central banks in peripheral countries hope – at least in principle -- to counter these impacts with independent monetary policies? The answer depends on whether domestic monetary policy retains effectiveness – i.e., whether country-specific monetary policy shocks can move the domestic lending rate. To explore this issue, we report some further initial results focusing on the responses to *individual* central bank policy actions, which appear in Figures 3 and 4. The first column of Figure 3 presents the median raw (unscaled) impulse responses of exchange rate-adjusted bond rate differentials (top panel), the lending rate (middle panel), and the monetary base (bottom panel) to an idiosyncratic policy (nominal) shock, as well as the responses at the 25th and 75th percentile in our sample. As expected, this shock is associated with a permanent increase in the monetary base. The median value of the base increases by a little over 3 percent on impact (first column, bottom panel), then oscillates for approximately 15 quarters before converging to a permanent increase of

about 4 ½ percent. The top panel of the first column in Figure 3 suggests that international financial integration is typically imperfect in our sample, since this increase in the monetary base is associated on impact with a decrease in the domestic bond rate relative to the exchange rate-adjusted foreign rate. The deviation is significant in an economic sense, amounting to some 5 percent on impact, but dissipating fairly rapidly, falling to about 2 ½ percent after one quarter and disappearing entirely after 5 quarters. As indicated in the middle panel, the negative exchange rate-adjusted bond rate differential is associated with effectiveness in transmission from the central bank action to the bank lending rate, since the median lending rate falls on impact by some four percent. But again, this effect dissipates rapidly, disappearing after five quarters.

While these effects may appear rather large, they essentially reflect the large size of the monetary shock. The second column of Figure 3 demonstrates this, by scaling the impulse responses by the eventual cumulative change in the monetary base caused by the nominal shock. Scaling in this fashion enables us to assess the magnitude of changes in exchange rate-adjusted bond rate differentials and changes in the lending rate associated with a one percent steady-state change in the monetary base. As indicated in the top panel, a median one-percent steady-state increase in the base is associated with a median one-percent negative change in the exchange rate-adjusted bond rate differential on impact, which becomes nearly zero after three quarters. As shown in the middle panel, the median response of the lending rate is more muted, as the rate falls by about ½ of one percent on impact and is effectively back to its baseline value after four quarters. This panel also shows that there is

15

substantial country heterogeneity in the eventual size of the change in the monetary base required to move the lending rate by a specific amount, as reflected in the wide 25th and 75th percentile bands around the median response.

These results are economically sensible, and they are suggestive of a relationship between central banks' ability to generate exchange rate-adjusted bond rate differentials through monetary policy and the effectiveness of policy in influencing bank lending rates. In Figure 4 we explore this relationship more systematically. Consider the top panel of the figure. The horizontal axis in this graph corresponds to the time periods of estimated impulse responses. For each period, each point on the solid line represents the estimated slope coefficient in a cross-country regression of the estimated impulse response of the bank lending rate to an idiosyncratic nominal shock on the estimated impulse response of the exchange rateadjusted bond rate differential to the same shock. In other words, it measures the cross-country association between changes in the lending rate and exchange rateadjusted bond rate differentials created by a central bank (nominal) action. As indicated in the figure, this association is positive over all impulse-response horizons - i.e., the creation by monetary policy of negative exchange rate-adjusted interest rate differentials in government bond yields is positively associated across countries with its ability to create reductions in the bank lending rate at all impulse-response The graphic also depicts the one standard deviation bands obtained from horizons. the regression.

Note that the coefficients converge to a positive value that is estimated with increased precision as the impulse response horizon is lengthened. We interpret this phenomenon as reflecting the effects of substantial cross-country heterogeneity in the ability to create persistent exchange rate-adjusted bond rate differentials and associated persistent changes in the lending rate. Over short horizons, a variety of factors could affect exchange rate-adjusted bond rate differentials and changes in lending rates, introducing noise into the cross-sectional association between these variables, but our restrictions require both variables to converge to zero in the long run. They will do so more gradually for countries that are able to generate more persistent exchange rate-adjusted bond rate differentials and lending rate changes, so what we observe over longer horizons is the association between these persistent changes, however small they each may be. Our results suggest that this association is indeed positive and can be precisely estimated over such horizons.

The bottom panel of Figure 4 repeats this exercise after scaling the impulse responses by the size of the steady-state change in the monetary base triggered by the monetary shock. The association is once again positive – this time after three quarters – and the standard error bands lie above the horizontal axis over almost all of the impulse response horizons.

In short, the association between a central bank's ability to create exchange rate-adjusted bond rate differentials – such as would prevail under less than complete financial integration – and its ability to affect commercial bank lending rates appears to be a systematic one: countries that are able to generate exchange rate-adjusted bond rate differentials through monetary policy are simultaneously more effective in influencing the commercial bank lending rate.

17

3. The Role of the Exchange Rate Regime

Our main interest, however, is in examining how these results are affected by the exchange rate regime. Our expectation, consistent with Mundell's trilemma, is that countries that maintain fixed exchange rates will find that monetary policy has smaller effects on domestic interest rates, including the bank lending rate, when such countries are unable to generate temporary exchange rate-adjusted bond rate differentials through monetary policy – i.e., when they are characterized by a high degree of financial integration. For countries with floating exchange rates, on the other hand, theory makes no clear predictions.

We examine this issue by splitting our sample into two groups according to their predominant exchange rate policies during our sample period, as indicated by the Reinhart-Rogoff "coarse" classification of exchange rate regimes. This system classifies countries into five categories, assigning numbers from 1 (hard pegs) to 5 (freely floating). Higher numbers thus correspond to more floating. We calculated the average associated with each country during our sample period and placed countries into the "fixed" group if their average classification was less than 2.5 and into the "floating" category otherwise. We then repeated the exercise reported in Figure 4 separately for fixers and floaters.

Figures 5 and 6 report our results. The top panel of each figure reports regressions of the estimated impulse response of the bank lending rate to an idiosyncratic nominal shock on the estimated impulse response of the exchange rateadjusted bond rate differential to the same shock, based on the raw data, while the

18

bottom panel reports the results of the same regression after the data have been scaled by the long-run response of the monetary base to the nominal shock. As expected, the coefficients for fixers, reported in Figure 5, are uniformly positive in both the raw and scaled data – i.e., larger impacts on the exchange rate-adjusted bond rate differential are associated with larger impacts on the bank lending rate.

The important finding, however, is that the results turn out to be similar for floaters (Figure 6): the estimates also turn out to be positive over the first 10 periods of the impulse response in both the raw and scaled data, and are negative only in the 11th period of the scaled data. Why should this be so? A possible explanation of the surprising results for floaters is that as financial integration increases in countries with floating exchange rates, the transmission mechanism for monetary policy shocks may change. Specifically, the positive correlations between changes in exchange rateadjusted bond rate differentials and changes in bank lending rates under floating exchange rates that we observe in the data may arise if increasing financial integration causes a given change in the monetary base to have smaller impacts on domestic interest rates and larger ones on the exchange rate.

Theory does not unambiguously predict that increased financial integration should have this effect. ⁸ In order to provide further evidence on this issue, we consider an alternative structural identification scheme for the subset of countries with floating exchange rates. It allows us to estimate how the relative roles of the exchange rate and the interest rate in transmitting an asymmetric domestic monetary

⁸ In the working paper version of this paper, we describe a version of the standard textbook Dornbusch model that is modified to incorporate varying degrees of financial integration. As shown there, the model does not make unambiguous predictions on this issue.

shock are affected by financial integration, as measured by the central bank's ability to create transitory exchange rate-adjusted bond rate differentials. In particular, for the subset of exchange rate floaters, we replace the monetary base by the nominal exchange rate in the position of the third variable, $z_{3, r}$. On the assumption that money is neutral in the long run, and that a *ceteris paribus* increase in the steady-state monetary base results in a one-for-one steady-state depreciation of the nominal exchange rate, this alternative scheme identifies exactly the same shocks as our initial baseline identification scheme. Indeed, Figure 7 shows that the responses of the exchange rate-adjusted bond rate differential and the lending rate to the policy shocks are roughly the same as under the previous identification when applied to countries with floating exchange rates. The obvious disadvantage of this alternative scheme is that it can be implemented only for countries with floating exchange rates, but the key advantage in our case is that it enables us to examine the response of the exchange rate to these same shocks.

The main results are depicted in Figure 8. Specifically, the top panel of Figure 8 continues to show that a central bank's ability to move the lending rate is positively correlated with its ability to create exchange rate-adjusted bond rate differentials, as we have already seen under the previous identification scheme. However, the lower panel in Figure 8 now shows the key result that in the initial period, up to three quarters following the policy event, the log ratio of the bank lending rate to the exchange rate movement is positively correlated with the central bank's ability to create temporary exchange rate-adjusted bond rate differentials. In other words, the more closed a country is financially, and therefore the more able its central bank is to

20

create temporary exchange rate-adjusted bond rate differentials in its conduct of monetary policy, the more the bank lending rate moves relative to the exchange rate. Conversely, the more open a country is financially, the more the exchange rate adjusts relative to the bank lending rate in response to a monetary policy event. Thus, while both the lending rate and the exchange rate adjust as part of the transmission mechanism, exchange rate movements become relatively more important as the country becomes more open financially.⁹

As suggested in the introduction, we believe that our findings shed light on the recent and widely discussed claim by Rey (2015) that the trilemma is actually a dilemma, in the sense that floating exchange rates do not provide monetary autonomy when capital mobility is high. The implication is that countries can only achieve monetary autonomy when they impose restrictions on capital movements, so the only choice they face is between free and restricted financial accounts. Rey bases this conclusion on the basis of her identification of global financial cycles triggered by monetary policy in the center country and affecting all financially-integrated countries in the periphery, regardless of their exchange rate regimes.

Our findings suggest that enhanced financial integration alters the process by which financial market disequilibria are resolved in the domestic economy under floating exchange rates, giving a greater role to exchange rate movements and a smaller one to interest rate movements. Since changes in core-economy policy rates that are not matched by the periphery (asymmetric monetary policies) would tend to

⁹ It is worth noting that four quarters following the shock, the relationship flips, becoming negative and statistically significant for a brief period. This is likely due to the fact that, as seen in the lower left panel of Figure 5, the nominal exchange rate briefly overshoots its steady state value around this quarter, substantially for at least the top quartile of country responses, and to a lesser extent for the top 50 percentile of country responses.

create such disequilibria, such changes create larger exchange rate movements in the periphery as the periphery becomes more highly integrated financially with the core. When such exchange rate movements are perceived as harmful by countries in the periphery, increased financial integration would give them an incentive to mimic the monetary policies adopted by the core, even if their exchange rate regimes would otherwise not compel them to do so.

In Figure 9 we present some direct evidence on this issue. The figure reports the relationship in countries with floating rates between the ability of domestic monetary shocks to create exchange rate-adjusted bond rate differentials and the composition of the domestic financial-market response to a global monetary shock. The figure indicates that, over most of the horizons examined, the greater the ability of domestic monetary shocks to create exchange rate-adjusted bond rate differentials, the stronger the response of the domestic bank lending rate relative to that of the exchange rate. This suggests, as hypothesized above, that greater financial integration is associated with a stronger relative response of the exchange rate than that of the domestic lending rate.

4. Summary and conclusions

In this paper we have investigated the effects of international financial integration on the capacity of central banks to influence commercial bank lending rates through monetary policy actions. We have found strong support for the proposition that the ability of domestic monetary policy to generate exchange rateadjusted interest rate differentials on marketable securities of comparable risk – short-

22

term Treasury obligations -- is associated with increased effectiveness of monetary policy in influencing bank lending rates. Perhaps surprisingly, this result holds under both fixed and floating exchange rates.

Its implications for the effectiveness of monetary transmission differ under the two regimes, however, because of the contrasting roles of the exchange rate channel in the two cases. Under fixed exchange rates, the exchange rate channel is absent. Effective monetary transmission thus depends entirely on the effectiveness of the interest rate channel. For such countries, the implications of our results are the familiar ones associated with Mundell's trilemma: their scope for using monetary policy to influence domestic interest rates will decrease as their degree of integration with international financial markets increases. Under floating rates, we have interpreted our results as suggesting that financial integration alters the channels of monetary transmission, causing monetary policy shocks to have larger effects on the exchange rate and smaller ones on commercial bank lending rates, and have provided evidence that this is indeed the case. We have hypothesized that this reflects increased sensitivity of exchange rates to financial shocks under high levels of financial integration, and would therefore suggest that *global* monetary policy shocks emanating from core countries would, in the absence of a symmetric domestic monetary policy response, tend to be transmitted to periphery countries primarily through fluctuations in exchange rates, rather than in domestic interest rates. This increased exchange rate volatility under high financial integration may enhance "fear of floating" in financially-integrated countries in the periphery, causing them to track core country policy rates and contributing to the emergence of Rey's "dilemma."

23

Because this outcome reflects a monetary policy choice that is contingent on aversion to exchange rate volatility, however, it is perfectly consistent with Mundell's trilemma: periphery monetary autonomy remains feasible under high capital mobility, but when exchange rate volatility is excessively harmful, it is not optimal. High financial integration induces Taylor rules in periphery countries to give more weight to the exchange rate.

We believe that our findings have some important policy consequences. For example, as the relative strengths of the interest rate and exchange rate channels change with increased financial integration, the overall strength of monetary transmission may increase or decrease, depending on the relative strength of interest rate and exchange rate effects on aggregate demand. For countries with floating rates that use the interest rate as the operating instrument of monetary policy, this provides a separate reason why the optimal specification of the Taylor rule in such countries would tend to be affected by changes in the country's degree of financial integration, even if policy rates do not directly respond to exchange rate movements. In addition, the size of the monetary policy action (i.e., the change in the base) required to effect a given change in the domestic interest rate may be affected by the degree of financial integration, as we have shown. For countries with floating rates that use the base as the operating instrument of monetary policy (this is true, for example, of many low-income countries in Sub-Saharan Africa) and that rely primarily on the effects of changes in the base on commercial bank lending rates for monetary transmission, this means that the change in the base required to effect a given change in aggregate demand will change over time with changes in the country's degree of financial integration. In both cases, therefore – whether they use the interest rate or monetary base as their operating instrument - countries with floating

rates must take into account the effects of financial integration on the channels of

monetary transmission.

References

Aizenman, Joshua, Menzie D. Chinn, and Hiro Ito (2010), "The Emerging Global Financial Architecture: Tracing and Evaluating New Patterns of the Trilemma Configuration," *Journal of International Money and Finance* 29.4, pp. 615-641.

(2013) "The 'Impossible Trinity' Hypothesis in an Era of Global Imbalances: Measurement and Testing," RIE.

(2016), "Monetary Policy Spillovers and the Trilemma in the New Normal: Periphery Country Sensitivity to Core Country Conditions," *Journal of International Money and Finance* 68, pp. 298-330.

Bekaert G. and A. Mehl (2017), "On the Global Financial Market Integration "Swoosh" and the Trilemma," NBER Working Paper 23124 (February).

Brischetto, Andrea and Graham Voss (1999), "A Structural Vector Autoregression Model of Monetary Policy in Australia," Reserve Bank of Australia Research Discussion Paper 1999-11.

Cushman, D.O. and T. Zha (1997), "Identifying Monetary Policy in a Small Open Economy under Flexible Exchange Rates," *Journal of Monetary Economics* Vol. 39, pp. 433-48.

Dornbusch, Rudiger (1976), "Expectations and Exchange Rate Dynamics," *Journal of Political Economy* Vol. 84, No. 6 (December), pp. 1161-1176.

Eichenbaum, M. and C.L. Evans (1995), "Some Empirical Evidence on the Effects of Monetary Policy on Exchange Rates," *Quarterly Journal of Economics*, Vol. 110 (November), pp. 975-1009.

Kim, Y. and N. Roubini (2000), "Exchange Rate Anomalies in Industrial Countries: A Solution with a Structural VAR Approach," *Journal of Monetary Economics*, Vol. 45, pp. 561-586.

Klein, Michael and Jay Shambaugh (2015), "Rounding the Corners of the Policy Trilemma: Sources of Monetary Policy Autonomy," *American Economic Journal: Macroeconomics*, Vol. 7, No. 4 (October), pp. 33-66.

Mishra, Prachi, Peter J. Montiel, Peter Pedroni, and Antonio Spilimbergo (2014), "Monetary Policy and Bank Lending Rates in Low-Income Countries: Heterogeneous Panel Estimates," *Journal of Development Economics*, Vol. 111, pp. 117-31.

Pedroni, Peter (2013), "Structural Panel VARs," Econometrics, 1, 180-206.

Rey, Helene (2015a), "Dilemma not Trilemma: The Global Financial Cycle and Monetary Policy Independence," NBER Working Paper 21162.

Rey, Helene (2015b), "International Channels of Transmission of Monetary Policy and the Mundellian Trilemma," Working Paper, London Business School.

Smets, Frank and Rafael Wouters (2007), "Shocks and frictions in US Business Cycles: A Bayesian DSGE Approach," *American Economic Review*, Vol. 93, no. 3 (June), pp. 586-606.

Figure 1.

Inter-Quartile Impulse Responses from the Panel SVAR

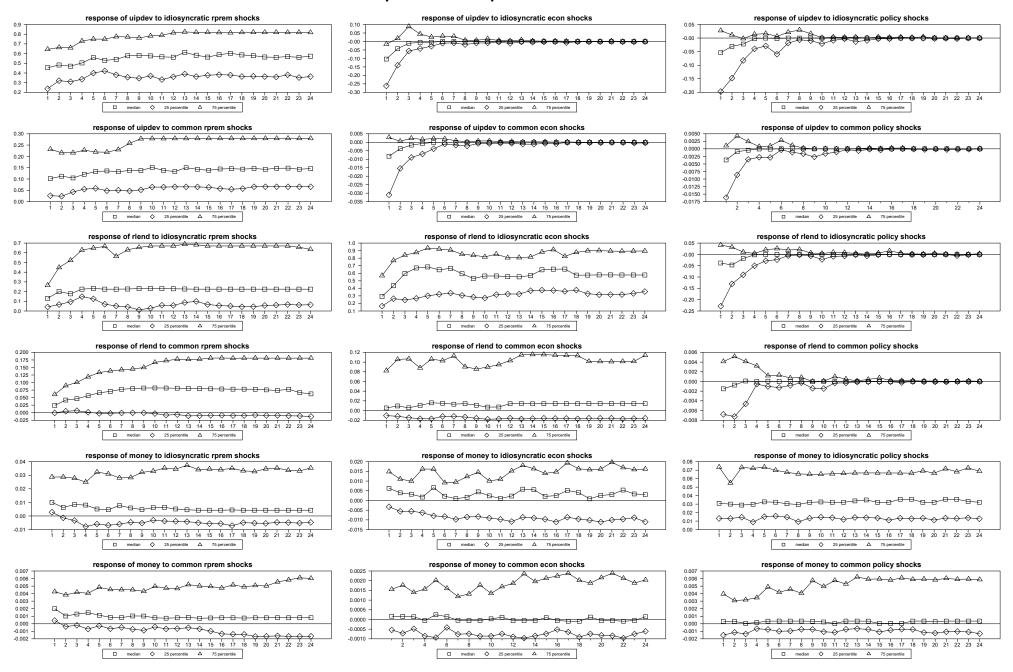


Figure 2.

Inter-Quartile Variance Decompositions as Shares of Variations due to Composite Shocks

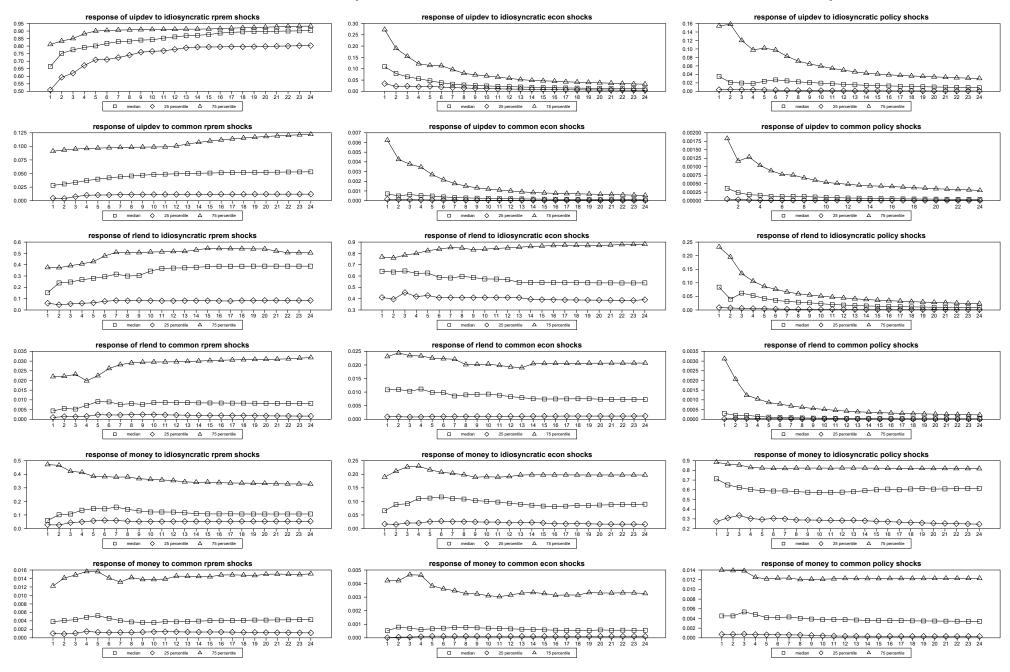


Figure 3.

Quartile Panel SVAR Impulse Response Estimates

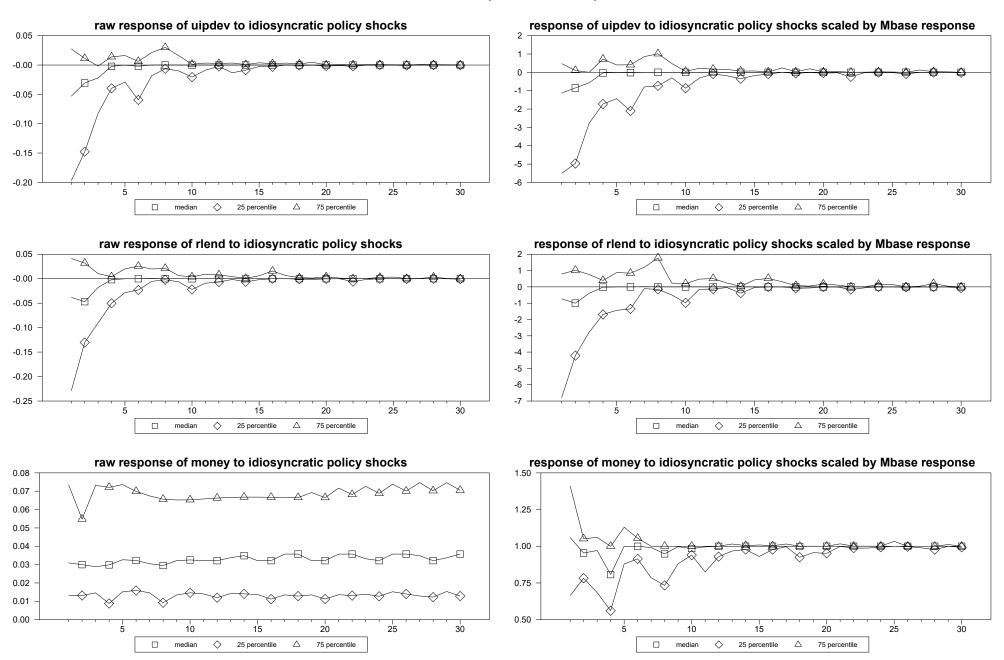
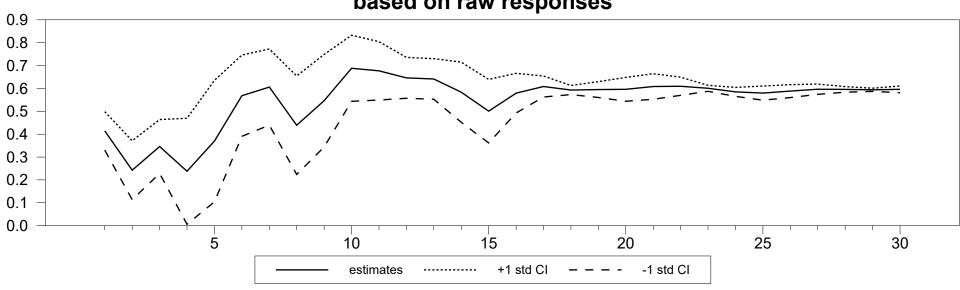


Figure 4. Idiosyncratic Policy Shocks - All Countries

Relationship Between Policy Effectiveness and UIP Deviations

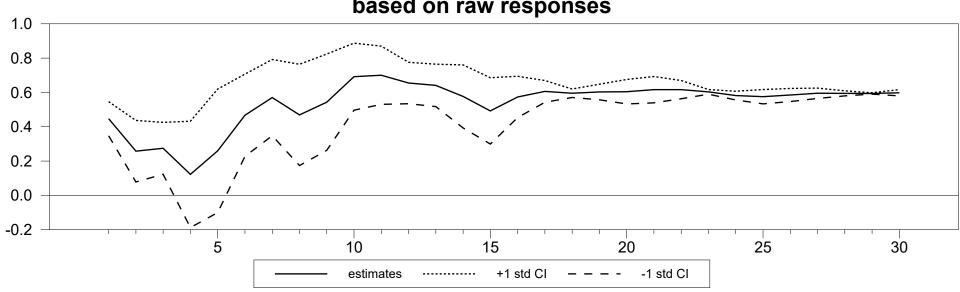


based on raw responses

based on responses scaled by Mbase 1.2 1.0 0.8 0.6 0.4 0.2 0.0 -0.2 10 12 2 11 3 7 1 5 6 8 9 4 +1 std CI -1 std CI estimates

Figure 5. Idiosyncratic Policy Shocks - ExchRate Fixers

Relationship Between Policy Effectiveness and UIP Deviations



based on raw responses

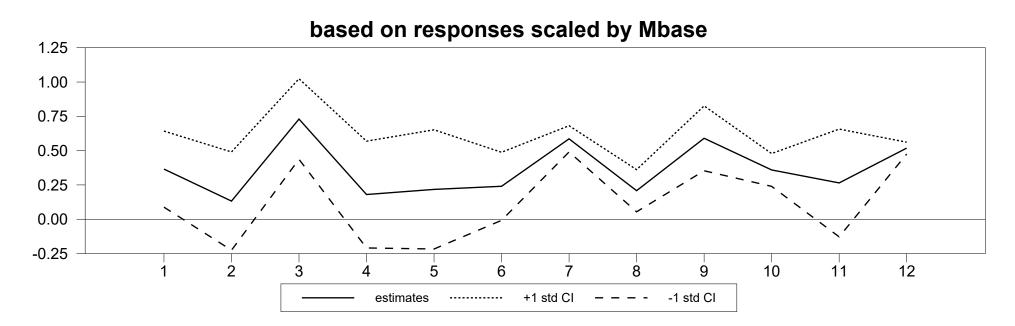


Figure 6. Idiosyncratic Policy Shocks - ExchRate Floaters

Relationship Between Policy Effectiveness and UIP Deviations

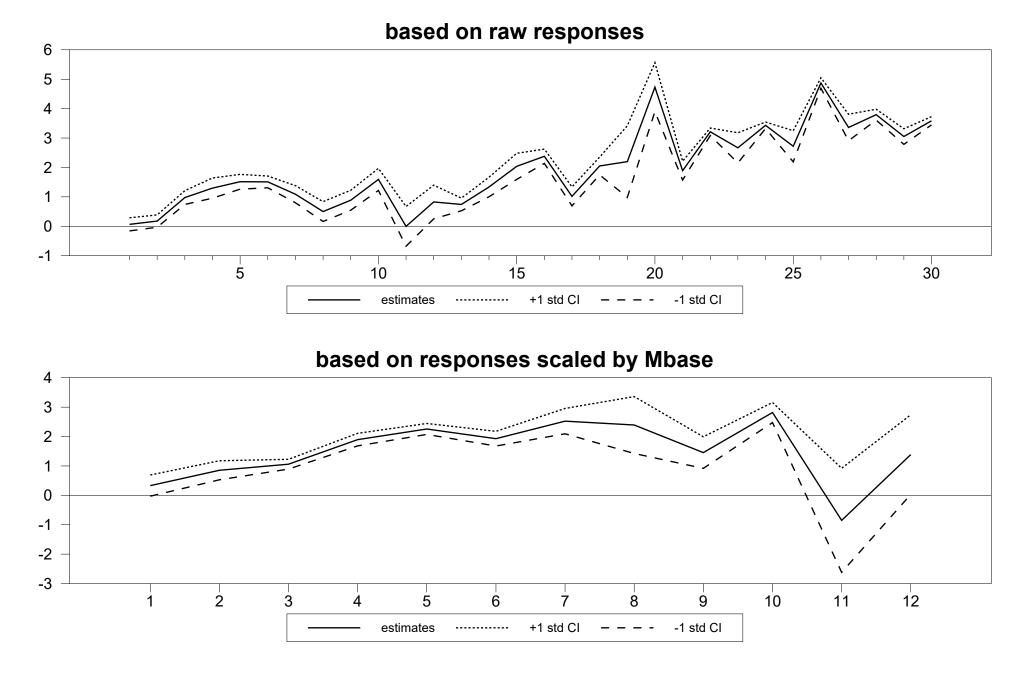


Figure 7.

Alternative Identification Scheme - ExchRate Floaters

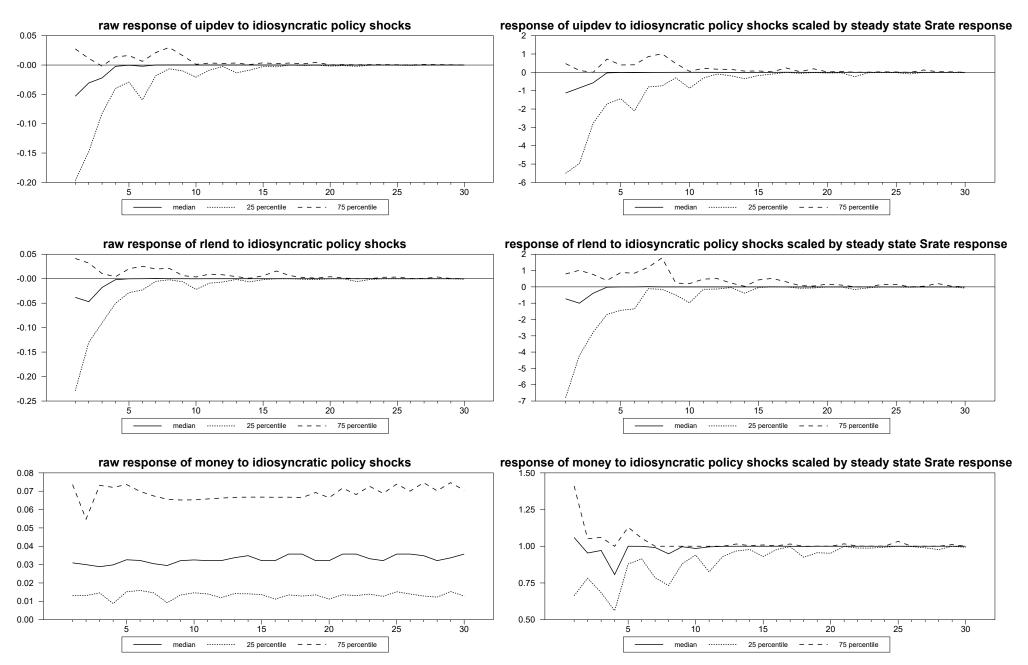
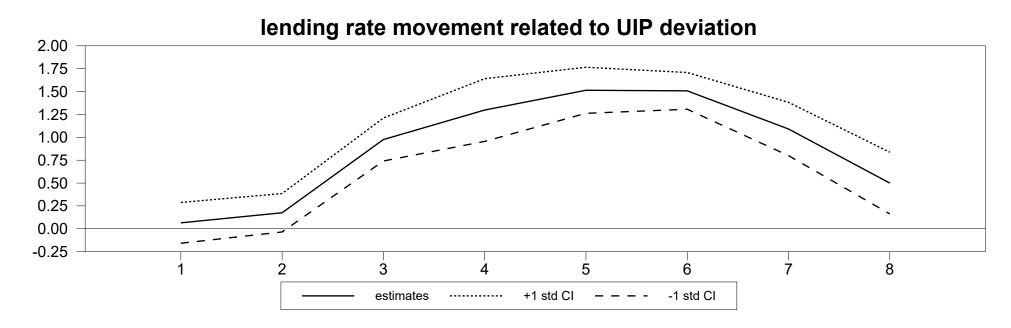


Figure 8. Idiosyncratic Policy Shocks - ExchRate Floaters

Relationship between lending rate movement and UIP deviations when S is used in place of M0



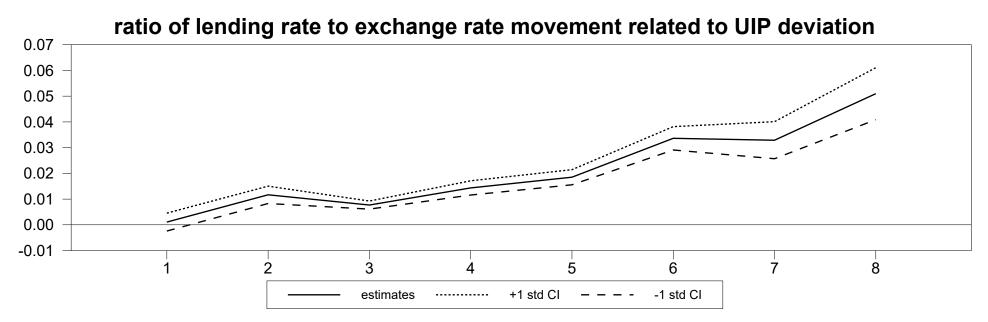


Figure 9. Common Core Policy Shocks - ExchRate Floaters

Relationship between lending rate movement and UIP deviations when S is used in place of M0

